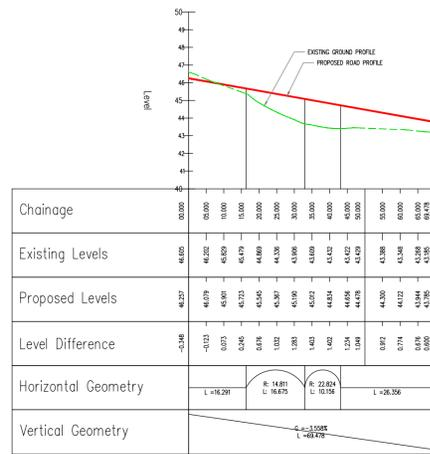
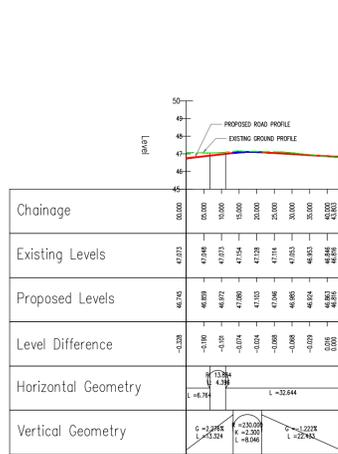


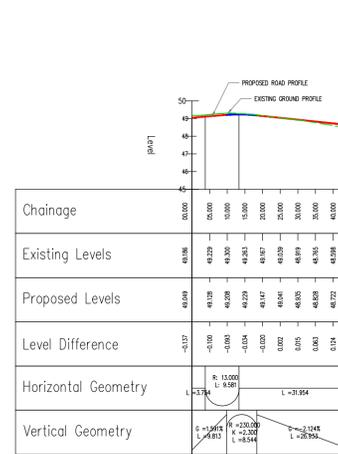
ROAD 19
SCALE: H 1:1000,V 1:200. DATUM: 30.000



ROAD 20
SCALE: H 1:1000,V 1:200. DATUM: 40.000



ROAD 21
SCALE: H 1:1000,V 1:200. DATUM: 45.000



ROAD 22
SCALE: H 1:1000,V 1:200. DATUM: 45.000

